

Benefits

- 1. Dust-proof, waterproof.
- 2. Die casting aluminum housing, with anti-static and anti-corrosion coating.
- 3. lens made of tempered glass which is thermal resistance, corrosion resistance, high light transmission.
- 4. Easy Installation.
- 5. CE ROHS listed.









Features

- 1. Die casting aluminum housing, with anti-static and anti-corrosion coating; dust-proof, waterproof; lens made of tempered glass which is thermal resistance, corrosion resistance, high light transmission.
- 2. Adcanced quadratic light distribution design result in high uniformity of illumination and good ighting quality, clear lighting effect withour a double image.
- 3. Green, energy saving, long and reliable life of 50,000 hours.
- 4. No RF interference, No IR/UV radiation, no mercury pollution.
- 5. Wide colour availability in degrees Kelvin(K),2700-6700K.
- 6. Beautiful appearance, several types of installation methods available.
- 7. Environment friendly, energy saving (70~80%).







Application

- 1. Stadiums Lighting.
- 2. Building Exterior Lighting.
- 3. Amusement Park Lighting.
- 4. Airport Lighting.
- 5.Bridge Lighting.
- 6. Tunnel Lighting.





SPECIFICATIONS

Power	50W	100W	120W				
Model	BB-GKD-50W-G	BB-GKD-100W-G	BB-GKD-120W-G				
Luminous Flux	5500lm	11000lm	13200lm				
Replacement	HPS 150W	HPS 300W	HPS 400W				
Lamp Size	Ф 230*H260mm	ф 260*H300mm	ф 260*H300mm				
Explosion-Proof	ExdIICT6						
Light Sourse	3030SMT LED Chips						
Luminous Efficacy	110Im/W						
Operation Temp.	-40 to +45℃						
ССТ	2700K SW / 3000K WW / 4100K NW / 5000K DW / 5700K CW						
CRI	85						
Life Span	50,000 hours at 25℃						
Voltage	100-277VAC/50-60HZ						
Driver	UL listed power supply						
Beam Angle	120°						
Color	Silver						
Cover	Tempered glass						
IP	65						
PF	>0.95						
Warranty	3Years						

PROJECTS

By using our 100W Highbay Light to replace 300W Metal Halide bulb for Flood Light housing, the customer is now able to save a lot per month from his electric bill.







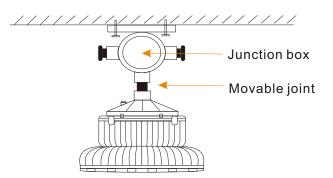
100W LED = 300W MH

Note:

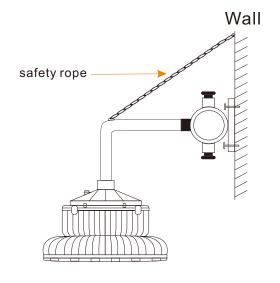
- Don't take the LED lamp apart.
- The LED lamp must work under the right voltage according to the specification.

INSTALLATION

Notes: Optional Accesseies

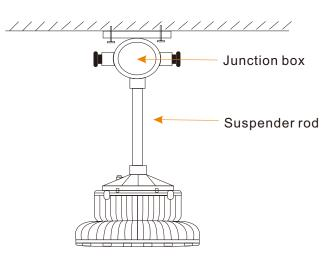


1. Ceiling type

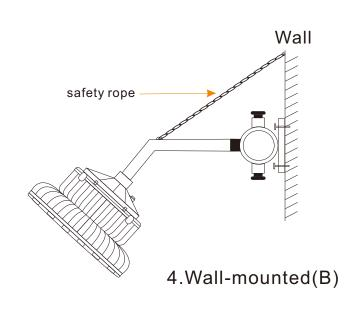


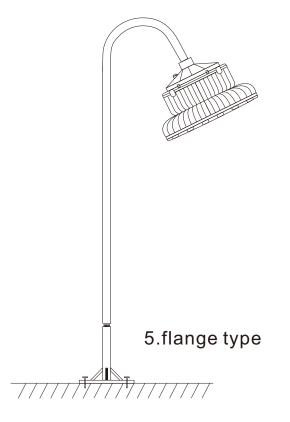
3.Wall-mounted(A)

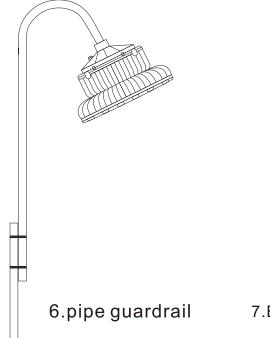


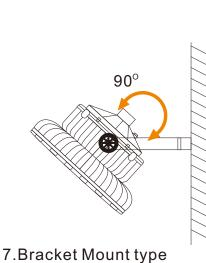


2. Pendant type

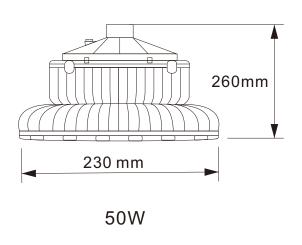


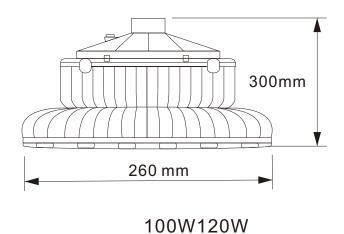






.bracket would type





ORDERING INFORMATION:

Area Series	Watts	Version	Control	ССТ	Voltage	Installation	Color
BB-SLD	50W	G	Without control	SW- 2700K	Blank- 100-277VAC	1. Ceiling type	Silver
100W 120W			ww -3000K	HV- 200-480VAC	2. Pendant type		
			NW- 4100K		3.Wall-mounted(A)		
					4.Wall-mounted(B)		
				DW- 5000K		5.Flange type	
				CW- 5700K		6.Pipe guardrail	
				SCW- 6500K		7.Bracket Mount type	

Notes: For OEM&ODM orders, pls inquiry sales team.

PACKING INFO



Packaging	Carton Size(mm) (L*W*H)	N.W	G.W	Volume weight
1pc/CTN(50W)	230*230*260mm	2.8kg	3.0kg	3.5kg
1pc/CTN(100W)	260*260*300mm	3.6kg	3.8kg	4.5kg
1pc/CTN(120W)	260*260*300mm	3.6kg	3.8kg	4.5kg